

Product Highlights

Designed for Surveillance

The switches features two modes: Standard Mode and Surveillance Mode, allowing the user to choose the interface most suitable for their needs

Surge Protection

6 kV surge protection on PoE ports protects the switch from power surges and lightening strikes, maximizing the availability of the network

Easy Management

A surveillance overview, ONVIF device support and video traffic optimization simplify the process of managing a surveillance network



DGS-1100 MP/MPP Series

Gigabit Ethernet PoE Switches

Features

Physical

- High PoE budgets and support for IEEE 802.3bt 75 W PoE (DGS-1100 MPP Series)
- 6 kV surge protection on all PoE ports
- Fiber uplink ports for connection to a NVR or CMS center

Surveillance Network

- Easy deployment with automatic configuration
- Surveillance traffic optimization
- · Auto-detect ONVIF devices
- Intuitive interface for monitoring and management
- · Descriptive health diagnostics

Advanced Features

- IGMP Snooping
- · Bandwidth control
- IEEE 802.1Q VLAN traffic segregation
- Port-based VLANs
- IEEE 802.1p
- Surveillance VLAN
- Voice VLAN
- G.8032 ERPS

Management Features

- Client-based utility or web-based GUI
- Built-in SNMP MIB
- Status Dashboard

The DGS-1100 MP/MPP Series is a range of switches designed to meet the surveillance requirements of small, medium, and enterprise businesses. Support for high-powered Pan Tilt Zoom (PTZ) cameras, an automatic Surveillance VLAN, and 6 kV surge protection make the DGS-1100 MP/MPP Series ideal for IP surveillance deployments. A redesigned interface, a range of diagnostic and troubleshooting tools, and energy efficient technologies provide a flexible solution to your surveillance requirements.

Easy to Deploy

An interactive setup wizard removes the complexity from installing the switch for the first time. It allows you to choose the web interface mode (Standard or Surveillance), the IP address allocation method (static or DHCP), and the administrator username and password. This completes the initial setup of the switch and automatically configures features such as Loop Detection, DHCP Snooping, SNMP and Surveillance VLAN. An informative quick start guide shows you how to use the network diagram, and a network overview is displayed on the next page. D-Link and 3rd party devices are automatically detected and shown on the network overview page for easy administration.

Surveillance Traffic Optimization

The DGS-1100 MP/MPP Series supports the automatic Surveillance VLAN feature. This automatically detects surveillance devices and puts them into the Surveillance VLAN, segmenting their traffic from the rest of the network. The ensures security of the data, but also gives the traffic a higher priority through the switch, reducing the chances of the video freezing or being delayed on live streams. A single switch can be used for both surveillance and data networks, removing the need for dedicated surveillance hardware and reducing maintenance costs.



Intuitive Web Interface

A redesigned Surveillance interface makes surveillance features more accessible than ever. The choice between Standard and Surveillance modes can be made during switch set up, allowing the user to choose the interface that best suits their requirements. A network overview shows which devices are connected to which ports, and ONVIF device support allows the switch to recognize both D-Link and 3rd party IP cameras and Network Video Recorders (NVRs). With monitoring, management, and troubleshooting tools built into a single interface, the DGS-1100 MP/MPP Series provides everything you need to manage your surveillance network.

Maximum Reliability

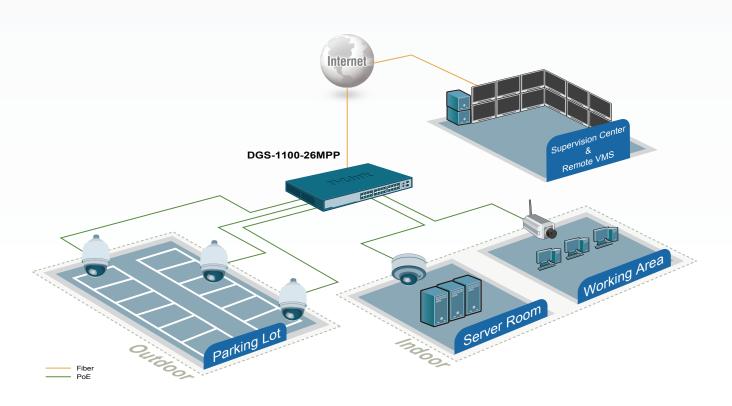
The DGS-1100 MP/MPP Series features 6 kV surge protection on all PoE ports to help prevent damage to the network caused by power surges and lightning strikes. Faulty electrical cabling, faulty network cabling, and lightning strikes can cause damage to the switch and connected devices. In-built surge protection of up to 6 kV can limit the damage to the switch from both indoor and outdoor devices and network connections. This increases network reliability, reduces repair costs and removes the need for replacement hardware in the event of an electrical surge or lightning strike.

Easy Troubleshooting

The DGS-1100 MP/MPP Series features Loopback Detection and Cable Diagnostics to help network administrators find and solve network problems quickly and easily. Loopback Detection detects loops in the network, where multiple devices have been connected to each other and there is a forwarding loop. The switch will identify the port causing the loop and shut the affected port down to avoid network instability. Cable Diagnostics can be used to remotely test the quality of copper cables, recognize the cable type, and detect cable errors.

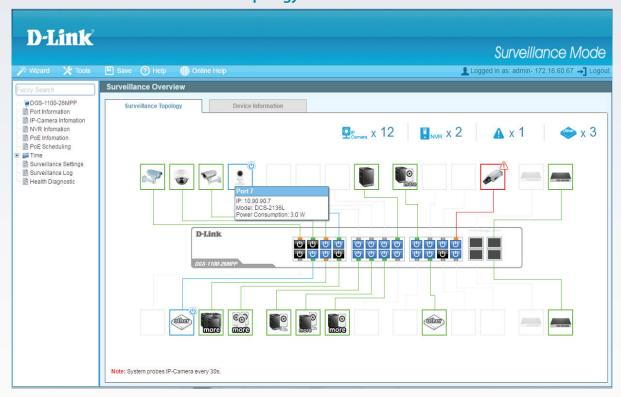
PoE Support

The DGS-1100 MP/MPP Series provides support for Power over Ethernet (PoE), reducing deployment time for IP cameras, VoIP phones, and access points. The DGS-1100-10MPP and DGS-1100-26MPP support IEEE 802.3bt, providing up to 75 watts on selected ports for the latest high-powered Pan Tilt Zoom (PTZ) cameras. All switches in the DGS-1100 MP/MPP Series support IEEE 802.3af and 802.3at, providing up to 30 watts per port. This, combined with high power budgets, ensure all of your critical surveillance infrastructure can be powered from a single switch.

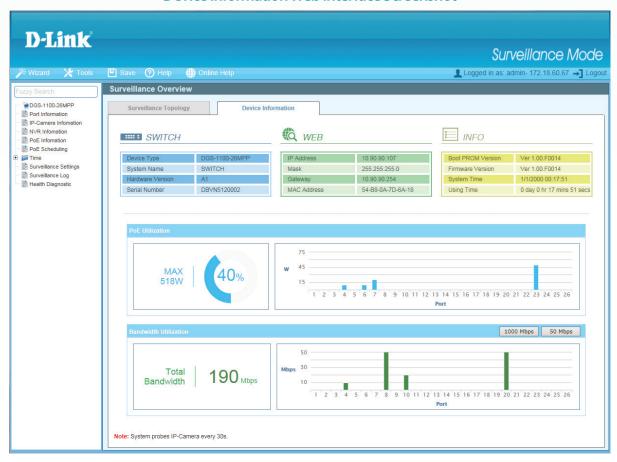


Example Surveillance Topology

Surveillance Topology Web Interface Screenshot



Device Information Web Interface Screenshot





General	DGS-1100-10MP	DGS-1100-10MPP	DGS-1100-26MP	DGS-1100-26MPP
Hardware Version			B1	
Size	11-inch desktop size ¹ 1U height	11-inch desktop size ¹ 1U height	19-inch rackmount size 1U height	19-inch rackmount size 1U height
Number of Ports	• 8 10/100/1000 Mbps PoE • 2 SFP 1000 Mbps	• 8 10/100/1000 Mbps PoE • 2 SFP 1000 Mbps	• 24 10/100/1000 Mbps PoE • 2 combo 1000 Mbps	• 24 10/100/1000 Mbps PoE • 2 combo 1000 Mbps
Port Functions	IEEE 802.3 compliant IEEE 802.3u compliant IEEE 802.3ab compliant IEEE 802.3ab compliant IEEE 802.3at/802.3at compliant IEEE 802.3bt draft/UPOE (DGS-1100-10MPP/26MPP only) IEEE 802.3x Flow Control supports full-duplex mode		 Supports manual/auto MDI/MDIX configuration Auto-negotiation Supports half/full-duplex operation IEEE 802.3az compliant Up to 6 kV surge protection per port 	
Performance				
Switching Capacity	• 20 Gbps		• 52 Gbps	
Maximum Forwarding Rate	• 14.88 Mpps • 38.69 Mpps		69 Mpps	
MAC Address Table Size	• 16K Entries			
Packet Buffer	• 1.5 MBytes			
Flash Memory	• 16 MBytes			
PoE				
PoE Standard	• IEEE 802.3af/802.3at	• IEEE 802.3af/802.3at/ 802.3bt draft/UPoE	• IEEE 802.3af/802.3at	• IEEE 802.3af/802.3at/ 802.3bt draft/UPoE
PoE Capable Ports	• Ports 1 to 8		• Ports 1 to 24	
PoE Power Budget	130 watts (30 watts max. per PoE port)	• 242 watts (30 watts max. per PoE port for ports 1 to 8, 75 watts max. for ports 7 to 8)	• 370 watts (30 watts max. per PoE port)	• 518 watts (30 watts max. per PoE port for ports 1 to 24, 75 watts max. for port 21 to 24)
Power Consumption				
Standby Mode	• 10.4 watts	• 10.47 watts	• 15.12 watts	• 15.19 watts
Maximum Power Consumption	• 141.4 watts (PoE on) • 11.8 watts (PoE off)	• 253 watts (PoE on) • 14.6 watts (PoE off)	• 387 watts (PoE on) • 20.8 watts (PoE off)	• 539 watts (PoE on) • 23.2 watts (PoE off)
Physical				
Power Input	• 100 to 240 V AC • 50 to 60 Hz Internal Power Supply			
MTBF	• 291, 575 hours	• 1, 719, 951 hours	• 269, 291 hours	• 268, 289 hours
Acoustics	• 45.4 dB(A)	• 53 dB(A)	• 56 dB(A)	• 56 dB(A)
Heat Dissipation	• 570.51 BTU/hr	• 1001.12 BTU/hr	• 1470.46 BTU/hr	• 2079.35 BTU/hr
Weight	• 1.67 kg (3.68 lbs)	• 2.0 kg (4.41 lbs)	• 3.9 kg (8.6 lbs)	• 3.92 kg (8.64 lbs)
Dimensions	• 280 x 180 x 44 mm (11.02 x 7.08 x 1.73 inches)	• 280 x 180 x 44 mm (11.02 x 7.08 x 1.73 inches)	• 440 x 290 x 44 mm (17.32 x 11.42 x 1.73 inches)	• 440 x 290 x 44 mm (17.32 x 11.42 x 1.73 inches)
Ventilation	• 1 x fan • 2 x fans			
Operating Temperature	-5 to 50 °C (23 to 122 °F)			
Storage Temperature	-40 to 70 °C (-40 to 158 °F)			



Operating Humidity	0% to 95% non-condensing	
Storage Humidity	0% to 95% non-condensing	
EMI	FCC/IC, CE, VCCI, BSMI, CCC	
Safety	cUL, UL, LVD, CB, CCC, BSMI	

Software Features				
VLAN	Port-based VLAN 802.1Q tagged VLAN Auto Surveillance VLAN Voice VLAN Management VLAN	Asymmetric VLAN VLAN group Supports 128 static VLAN groups Max. 4094 VIDs		
L2 Features	Flow Control 802.3x Flow Control HOL blocking prevention Jumbo frames up to 9216 Bytes IGMP snooping IGMP v1/v2/v3 awareness snooping Supports 64 groups IGMP snooping querier 802.3ad Link Aggregation: DGS-1100-10MP: support 5 groups per device and 8 ports per group DGS-1100-26MP: support 13 groups per device and 8 ports per group DGS-1100-10MPP: support 5 groups per device and 8 ports per group DGS-1100-26MPP: support 13 groups per device and 8 ports per group DGS-1100-26MPP: support 13 groups per device and 8 ports per group Ethernet Ring Protection Switching G.8032 ERPS Loopback detection	 Cable diagnostics LLDP Port mirroring One-to-one Many-to-one Statistics Tx Ok Tx Error Rx Ok Rx Error Spanning Tree Protocol 802.1D STP 802.1w RSTP L2 multicast MLD snooping 		
Quality of Service (QoS)	 802.1p Quality of Service 4 queues per port Queue Handling Strict Weighted Round Robin (WRR) 	Port-based bandwidth control (rate limiting) Ingress: 8Kbps, egress: 64Kbps		
Security	D-Link Safeguard Traffic segmentation Broadcast/multicast/unknown unicast storm control	DoS Attack Prevention SSL		
Management	Web-based GUI (Supports IPv4/IPv6)	Client-based utility (D-Link Network Assistant utility)		
Green Technology	 Power saving by Link status LED shut-off Port shut-off System hibernation 	Compliant with IEEE 802.3az Energy Efficient Ethernet		
MIB/RFC Standards	• RFC768 UDP • RFC791 IP • RFC792 ICMP • RFC793 TCP • RFC826 ARP • RFC1213 MIB II • RFC1493 Bridage MIB • RFC1907 SNMPv2 MIB • RFC1215 MIB Traps Convention	 RFC2233 interface group MIB RFC2665 Ether-like MIB RFC4363 IEEE 802.1p MIB ZoneDefense MIB Private MIB RFC951 BootP client RFC1542 BootP/DHCP client RFC2236 IGMP snooping 		

Order Information		
Part Number	Description	
DGS-1100-10MP	8-Port 10/100/1000 Mbps + 2-port SFP 1000 Mbps PoE switch	
DGS-1100-10MPP	8-Port 10/100/1000 Mbps + 2-port SFP 1000 Mbps PoE switch	
DGS-1100-26MP	24-Port 10/100/1000 Mbps + 2-port combo 1000BASE-T/SFP PoE switch	
DGS-1100-26MPP	24-Port 10/100/1000 Mbps + 2-port combo 1000BASE-T/SFP PoE switch	
Optional SFP Transceivers		
DGS-712	1000BASE-T copper	
DEM-310GT	1000BASE-LX, single-mode, 10 km	
DEM-311GT	1000BASE-SX, multi-mode, 550 m	
DEM-312GT2	1000BASE-SX, multi-mode, 2 km	
DEM-314GT	1000BASE-LHX, single-mode, 50 km	
DEM-315GT	1000BASE-ZX, single-mode, 80 km	
DEM-330T/R	Gigabit WDM transceiver, single-mode 10 km	
DEM-331T/R	Gigabit WDM transceiver, single-mode 40 km	

¹ 19-inch rack-mounting brackets included

Updated 2017/03/01

