

Getting Started Guide for D-Link Network Video Recorder (NVR)



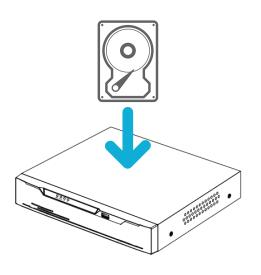
**PRODUCT QUICK INSTALLATION GUIDE** 

DNR-F4108-08P DNR-F4216-16P

### STEP 1.

Remove screws to open the Network Video Recorder housing and install your SATA HDD(s).

Connect the SATA cables to the HDDs.



## STEP 3.

Wait for on-screen Setup Wizard.

Assign password to your Network Video Recorder.

Type in the channel (camera) password.

Camera's default password is "admin".

Continue the setup following the on-screen instructions.



## STEP 5.

Install the D-Link CCTV app on your phone and scan the QR code to add your NVR.

You can also find your NVR's unique QR code under Network > P2P.

Download the **free D-Link CCTV** app on your smartphone or tablet







Add **"P2P Device"** and Scan QR Code within the app



# STEP 2.

Connect LAN port to your network.

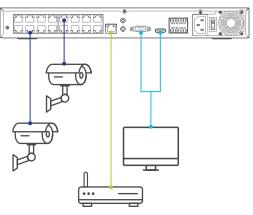
Connect Cameras to PoE ports on the NVR.

NOTE: You can also connect cameras to a PoE switch located on your LAN..

Connect your monitor to either VGA or HDMI port.

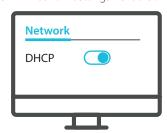
Power on the NVR.

## PoE LAN VGA/HDMI



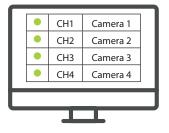
## STEP 4.

Under the NVR network settings - enable DHCP.



Wait for the NVR to automatically discover and add your cameras. Successfully added cameras will be shown with a green dot.

You can also add cameras manually by selecting them and pressing the "Add" button.





# WARRANTY INFORMATION

### LIMITED PRODUCT WARRANTY

For better service, please register your product online at https://registration.dlink.com.au

#### LIMITED HARDWARE WARRANTY

D-Link provides Limited Warranty for its product only to the person or entity that originally purchased the product from D-Link or its authorised reseller or distributor. D-Link will fulfill the warranty obligations according to the local warranty policy of the country where you purchased your D-Link product.

The warranty period starts on the date of purchase from D-Link or its authorised reseller or distributor. You may be required to provide a proof of purchase as a condition of receiving a warranty service. Your sales or delivery receipt, showing the date of purchase of the product, is your proof of purchase. You are entitled to warranty service if required within the warranty period under the terms and conditions of this document

#### Warranty Period Table

The warranty periods stated in this table supersede and replace the warranty periods stated in the user's manuals for relevant products.

D-Link's sole obligation shall be to repair or replace the defective Hardware (or any part thereof) at no charge to the original owner. Such repair or replacement will be rendered at an Authorised D-Link Service Office (Service Office). The replacement Hardware need not be new or of an identical model or part; D-Link may in its discretion replace the defective Hardware with any reconditioned product that D-Link reasonably determines substantially equivalent or superior in all material respects to the defective Hardware.

The warranty period shall extend for an additional ninety (90) days after any repaired or replaced Hardware is delivered. If a material defect is incapable of correction, or if D-Link determines in its discretion that it is not practical to repair or replace the defective Hardware, the price paid by the original purchaser will be refunded upon return to D-Link of the defective Hardware. All Hardware shall become the property of D-Link upon replacement or refund.

PRODUCT TYPE	WARRANTY PERIOD
Unmanaged Switch: DES/DGS-1000 series, DES/DGS-F1000 series	Three (3) years*
Smart Managed Switch: DGS-1100 series, DES-1200 series, DGS/DXS-1200 series, DGS-F1200 series, DGS-1500 series	
Industrial Switch: DIS series	Limited Lifetime Warranty
Managed Switch: DGS/DXS-3000/3200/3100/3400/3600 series, DES-3200 series, DXS/DQS series	a. The listed products are covered under warranty for five (5) years after the product is
Unified Wired/Wireless Switch/Controller: DWS/DWC series	discontinued.
Unified Wireless AP: DWL-3600/6600/6700/8500/8600/8700 series	b. Internal fans and internal power supplies are included.
<b>Standalone Wireless AP:</b> DAP-2300/2500/2600/2700/3600/3700 series	c. External power supplies are excluded.
Nuclias Cloud Wireless AP: DBA series	d. Limited Lifetime Warranty
Nuclias Cloud Switch: DBS series	covers the listed products purchased on or after Oct. 1, 2009.
SD-WAN Gateway: DBG series, DSG series	e. Please register your D-Link
Nuclias Connect Hub: DNH series	product online at https:// registration.dlink.com.au within thirty (30) days of purchase.
Vigilance™ Surveillance Cameras and NVRs: DCS-4000, DCS-F4000 series, DNR-4000, DNR-F4000 series	
Unified Services Router DSR series	
Chassis Based Switch DES-7200/6500, DGS-6600 series	Two (2) years*
Software, spare parts and spare kits	Ninety (90) days*
All other products (including, but not limited to, D-Link consumerclass products)	One (1) year*

\*Warranty periods may differ from country to country. Please visit https://warranty.dlink.com for information in your region.

#### MPORTANT:

The content of "Product Type" listed above is subject to change; please refer to the website http://warranty.dlink.com for the latest updates.

#### LIMITED SOFTWARE WARRANTY

D-Link warrants that the software portion of the product (Software) will substantially conform to its then current functional specifications from the date of original delivery for a period of ninety (90) days, if properly installed and operated on approved hardware. D-Link's sole obligation shall be to replace the non-conforming Software. The replacement Software is provided only to the original licensee, and is subject to the terms and conditions of the license granted by D-Link. The warranty period shall extend for an additional ninety (90) days after any

replacement Software is delivered. If a material non-conformance is incapable of correction, or if D-Link determines in its sole discretion that it is not practical to replace the non-conforming Software, the price paid by the original licensee will be refunded, provided that the non-conforming Software (and all copies thereof) is first returned to D-Link. The license granted respecting any Software for which a refund is given automatically terminates.

#### WHAT YOU MUST DO FOR WARRANTY SERVICE

Any claim under this limited warranty must be submitted in writing before the end of the warranty period to a Service Office with a written description of the Hardware defect or Software non-conformance in sufficient detail to allow D-Link to confirm the same. The original product owner must obtain a Return Material Authorisation (RMA) number from the Service Office and, if requested, provide written proof of purchase. After an RMA number is issued, the defective product must be packaged securely in the original or other suitable shipping package to avoid damage in transit with RMA number prominently marked outside the package. The packaged product shall be insured and shipped to a Service Office with shipping costs prepaid. D-Link may reject or return any product not packaged and shipped in strict compliance with foregoing requirements, or for which an RMA number not visible outside the package. The product owner agrees to pay reasonable handling and return shipping charges for product not packaged and shipped in accordance with foregoing requirements, or that determined by D-Link not to be defective or non-conforming.

### WHAT IS NOT COVERED

### The limited warranty provided by D-Link does not cover:

Products that have been subjected to abuse, accident, alteration, modification, tampering, negligence, misuse, faulty installation, lack of reasonable care, repair or service in any way that is not contemplated in the documentation for the product, or if the model or serial number has been altered, tampered with, defaced or removed; damage that occurs in shipment, due to act of God, failures due to power surge, and cosmetic damage; and any hardware, software, firmware or other products or services provided by anyone other than D-Link or any Service Office.

#### DISCLAIMER

Except for the Limited Warranty specified herein, the product is provided "as-is" without any warranty of any kind including, without limitation, any warranty of merchantability, fitness for a particular purpose and non-infringement.

#### LIMITATION OF LIABILITY

To the maximum extent permitted by law, D-Link is not liable under any contract, negligence, strict liability or other legal or equitable theory for any loss of use of the product, inconvenience or damages of any character, whether direct, special, incidental or consequential (including, but not limited to, damages for loss of goodwill, work stoppage, computer failure or malfunction, loss of information or data contained in, stored on, or integrated with any product returned to D-Link for Warranty Service) resulting from the use of the product, retaining to Warranty Service, or arising out of any breach of this Limited Warranty, even if advised of the possibility of such damages. The sole remedy for a breach of the foregoing Limited Warranty is repair, replacement or refund of the defective or nonconforming product.

#### **TRADEMARKS**

D-Link® is a registered trademark of D-Link Corporation/D-Link International. All other trademarks belong to their respective proprietors.

#### COPYRIGHT STATEMENT

No part of this publication may be reproduced in any form or by any means or used to make any