

DGS-1100-05/08 Firmware Ver. : 1.00.016 DGS-1100-05/08 Boot Code Ver. : 1.0.7 DGS-1100-08P Firmware Ver. : 1.00.016 DGS-1100-08P Boot Code Ver.: 1.0.1 DGS-1100-05PD Firmware Ver. : 1.00.016 DGS-1100-05PD Boot Code Ver. : 1.0.0

Published: Sep. 30, 2016

The release notes include important information about D-Link switch firmware revisions. Please follow below steps to find version information:

- If you are installing a new switch, please check the hardware version on the device label. Make sure that your switch meets the system requirement of this firmware version. Please Refer to Revision History and System Requirement for firmware and hardware matrix.
- If the switch is powered on, you can check the hardware version by checking the device information page on the web graphic user interface.

If you plan to upgrade firmware, please refer to the <u>Upgrade Instructions</u> for the correct firmware upgrade procedure.

For detailed product information, please refer to Related Documentation.

You can also download the switch firmware and technical documentation from http://tsd.dlink.com.tw.

Content:

Revision History and System Requirement:	.2
Upgrade Instructions:	.2
Upgrade using Web-UIUpgrade using D-Link Network Assistant Chrome Edition	2
New Features:	.5
Changes:	.5
Problem Fixed:	.5
Known Issues:	.6
Related Documentation:	.6





Revision History and System Requirement:

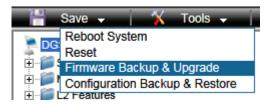
Firmware Version	Date	Model	Hardware Version
1.00.016(Boot: 1.0.7)	2016/8/31	DGS-1100-05	B1
1.00.010(B00t. 1.0.7)		DGS-1100-08	B1
1.00.016 (Boot: 1.0.1)	2016/8/31	DGS-1100-08P	B1
1.00.016 (Boot: 1.0.0)	2016/9/30	DGS-1100-05PD	B1

Upgrade Instructions:

You can download the firmware from D-Link web site http://tsd.dlink.com.tw, and upgrade through Web UI or D-Link Network Assistant Utility.

Upgrade using Web-UI

- 1. Connect a workstation installed with java SE runtime environment to any switch port of the device.
- 2. Open the web browser from the workstation and enter the IP address of the switch. The switch's default IP address is 10.90.90.90.
- 3. Enter administrator's password when prompted. The password is **admin** by default.
- 4. To update switch's firmware or configuration file, select **Save > Firmware Backup & Upgrade** from the banner.



5. Click Upgrade



6. Click **Browse** to browse your inventories for a saved firmware file, and then click **Upgrade** after selecting the firmware file you want to restore





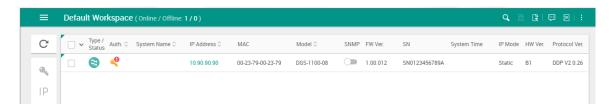


7. Wait until the "Firmware Upgrade Successful" message pops up and login again after device boots up

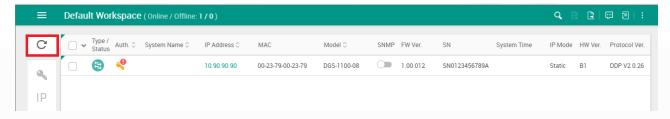


Upgrade using D-Link Network Assistant Chrome Edition

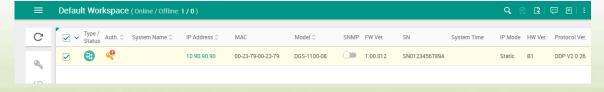
- 1. Connect a workstation installed with java SE runtime environment to any switch port of the device
- 2. Execute D-Link Network Assistant Chrome Edition



3. Click Refresh button to search target switch



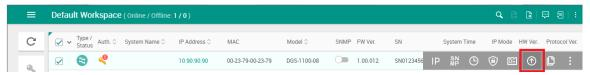
4. Single click the icon of the column to choose the target switch



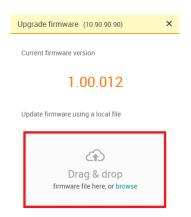




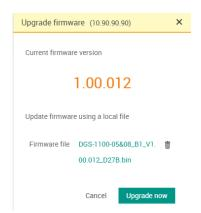
5. Click Firmware Upgrade button



6. Click Browse button and select the firmware file on your local hard drive.



7. Click "Upgrade now" button to start firmware upgrade.



8. Once the message changed to success, the firmware upgrade is complete







New Features:

DGS-1100-05/08:

Firmware Version	New Features
V1.00.016	First Release

DGS-1100-08P:

Firmware Version	New Features
V1.00.016	First Release

DGS-1100-05PD:

Firmware Version	New Features
V1.00.016	First Release

Changes:

DGS-1100-05/08:

Firmware Version	MIB File	New Features
V1.00.016	First Release	

DGS-1100-8P:

Firmware Version	MIB File	New Features
V1.00.016	First Release	

DGS-1100-05PD:

DG5-1100-05FD.		
Firmware Version	New Features	
V1.00.016	First Release	

Problem Fixed:

DGS-1100-05/08:

DGS 1100 05/00.			
Firmware Version	Problems Fixed		
V1.00.016	First Release		

DGS-1100-08P:

Firmware Version	Problems Fixed
V1.00.016	First Release





DGS-1100 Series Firmware Release Note

DGS-1100-05PD:

Firmware Version	New Features
V1.00.016	First Release

^{*} D-Link tracking number is enclosed in ()

Known Issues:

DGS-1100-05/08:

Firmware Version	Issues	Workaround
V1.00.016	None	

DGS-1100-08P:

PG5 1100 0011		
Firmware Version	Issues	Workaround
V1.00.016	None	

DGS-1100-05PD:

Firmware Version	New Features
V1.00.016	First Release

Related Documentation:

- DGS-1100-05/05PD/08/08P B1 User Manual
- Getting Started Guide

